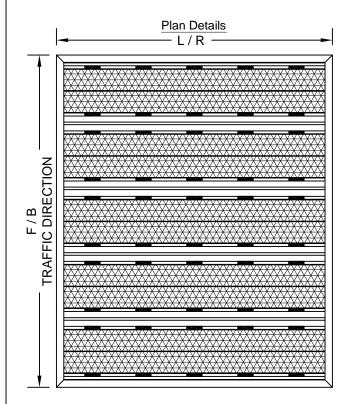
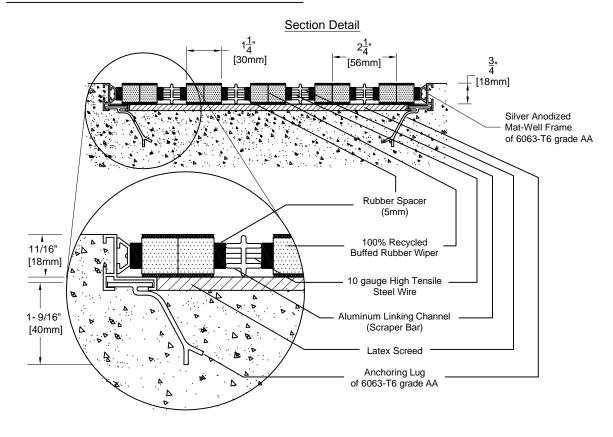
# LEVEL BASE FRAME INSTALLATION





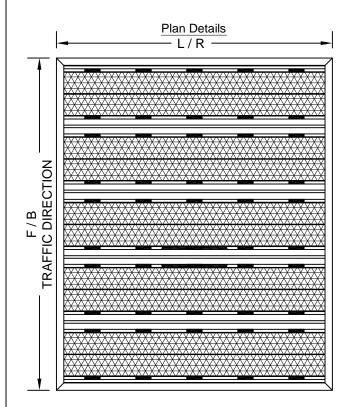
### **DETAIL NOTES:**

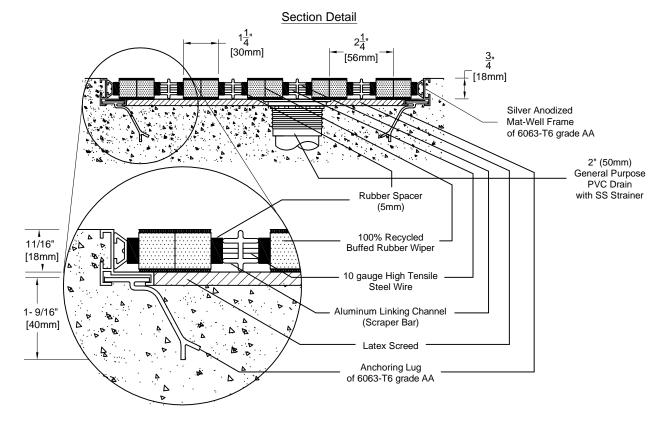
- 1 Mat Wipers must run perpendicular to traffic direction.
- 2 Wipers are available in Grey(GY), Black(BK), Brown(BN) Cognac(CG), Red(RD), Blue(BL), Green(GN).
- 3 Mat-Well frames available upon request.
- 4 Installation to be completed in accordance with manufacturer's specifications.
- 5 All Dimensions are considered true and reflect manufacturer's specifications.

- 6 Do not scale drawing.
- 7 Maximum single grid size not to exceed 6.5'(2000mm)left to right X 2'(610mm) front to back
- 8 Weight 33.25 lbs per Square Meter.
- 9 Max static load 2000 lbs per sq.ft.
- 10 Dynamic load 2000 lbs [two wheels of 3"(80mm)
- 11 All surfaces in contact with masonry are to receive a coat of Zinc Chromate Premier.
- 12 Rubber spacer thickness (3mm/6mm) to be specified.

PROJECT:		DRAWN BY : SJ	p PROSPEC
CONSULTANT:	MATTING CODE :	CHECKED BY :	SPECIALTIES
INTERIOR DESIGN:	OFFER NO:	SCALE : NTS	<b>3601 HIGHWAY 7, SUITE 400</b>   MARKHAM ON L3R 0M3, CANADA

# LEVEL BASE FRAME WITH DRAIN INSTALLATION





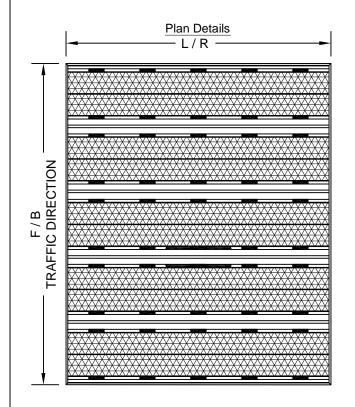
### **DETAIL NOTES:**

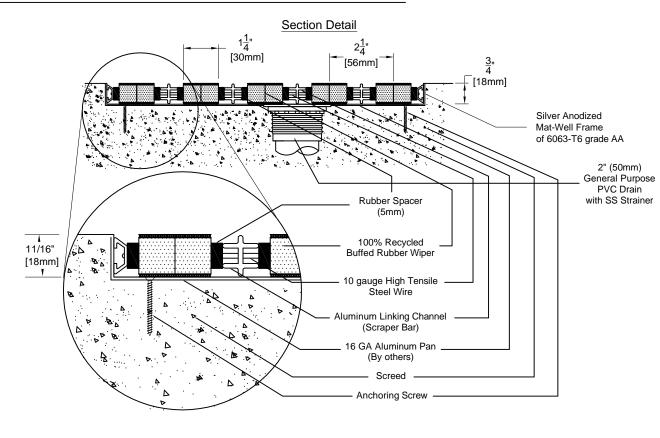
- 1 Mat Wipers must run perpendicular to traffic direction.
- 2 Wipers are available in Grey(GY), Black(BK), Brown(BN) Cognac(CG), Red(RD), Blue(BL), Green(GN).
- 3 Mat-Well frames available upon request.
- 4 Installation to be completed in accordance with manufacturer's specifications.
- 5 All Dimensions are considered true and reflect manufacturer's specifications.

- 6 Do not scale drawing.
- 7 Maximum single grid size not to exceed 6.5'(2000mm)left to right X 2'(610mm) front to back
- 8 Weight 33.25 lbs per Square Meter.
- 9 Max static load 2000 lbs per sq.ft.
- 10 Dynamic load 2000 lbs [two wheels of 3"(80mm)
- 11 All surfaces in contact with masonry are to receive a coat of Zinc Chromate Premier.
- 12 Rubber spacer thickness (3mm/6mm) to be specified.

PROJECT:		DRAWN BY : SJ	o PROSPEC
CONSULTANT:	MATTING CODE :	CHECKED BY :	SPECIALTIES
INTERIOR DESIGN:	OFFER NO:	SCALE : NTS	3601 HIGHWAY 7, SUITE 400 MARKHAM ON L3R 0M3, CANADA

## LEVEL BASE FRAME WITH DRAIN AND PAN INSTALLATION





### **DETAIL NOTES:**

- 1 Mat Wipers must run perpendicular to traffic direction.
- 2 Wipers are available in Grey(GY), Black(BK), Brown(BN) Cognac(CG), Red(RD), Blue(BL), Green(GN).
- 3 Mat-Well frames available upon request.
- 4 Installation to be completed in accordance with manufacturer's specifications.
- 5 All Dimensions are considered true and reflect manufacturer's specifications.

- 6 Do not scale drawing.
- 7 Maximum single grid size not to exceed 6.5'(2000mm)left to right X 2'(610mm) front to back
- 8 Weight 33.25 lbs per Square Meter.
- 9 Max static load 2000 lbs per sq.ft.
- 10 Dynamic load 2000 lbs [two wheels of 3"(80mm)
- 11 All surfaces in contact with masonry are to receive a coat of Zinc Chromate Premier.
- 12 Rubber spacer thickness (3mm/6mm) to be specified.

PROJECT:		LS : YE NWASH	prospec
CONSULTANT:	MATTING CODE :	CHECKED BY :	SPECIALTIES
INTERIOR DESIGN:	OFFER NO:	SCALE : NTS	3601 HIGHWAY 7, SUITE 400 MARKHAM ON L3R 0M3, CANADA