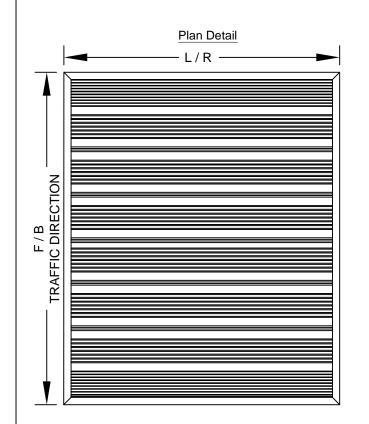
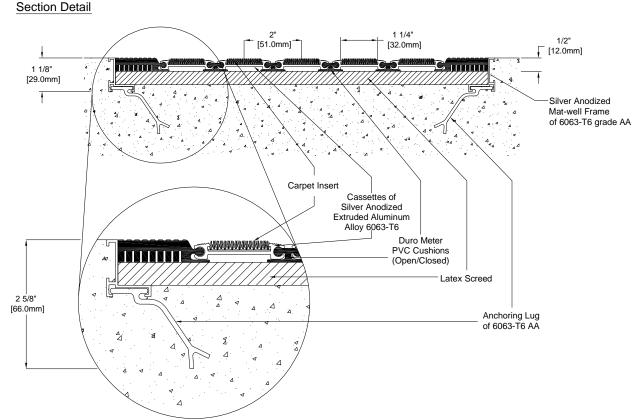
PROSPEC SPECIALTIES "ROLLET ULTRA"

LEVEL BASE FRAME INSTALLATION



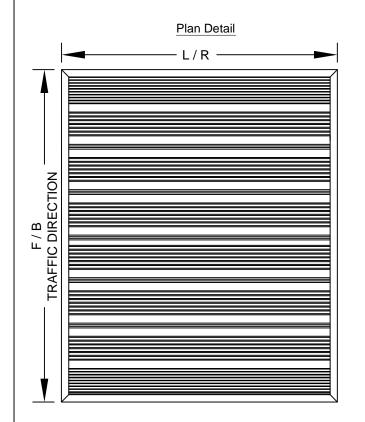


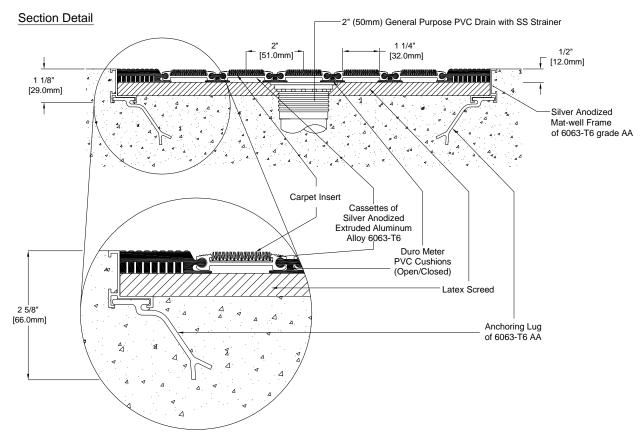
DETAIL NOTES:

- 1 Mat Wipers must run perpendicular to traffic direction.
- 2 Wipers are available in Black colour only.
- 3 Mat-Well frames available upon request.
- 4 Installation to be completed in accordance with manufacturer's specifications.
- 5 All Dimensions are considered true and reflect manufacturer's specifications.
- 6 Do not scale drawing.
- 7 Maximum single grid size not to exceed 16.4'(5000mm)left to right X 6.56'(2000mm) front to back.
- 8 Weight 25.24 lbs per Square Meter.
- 9 All surfaces in contact with masonry are to receive a coat of Zinc Chromate Premier.
- 10 Bigger grids be created on site by interconnecting small mats.
- 11 Please specify open / closed construction.

PROJECT:		DRAWN BY : SJ	© PROSPEC
CONSULTANT:	MATTING CODE :	CHECKED BY :	SPECIALTIES
INTERIOR DESIGN:	OFFER NO:	SCALE : NTS	3601 HIGHWAY 7, SUITE 400 MARKHAM ON L3R 0M3, CANADA

LEVEL BASE FRAME WITH DRAIN INSTALLATION



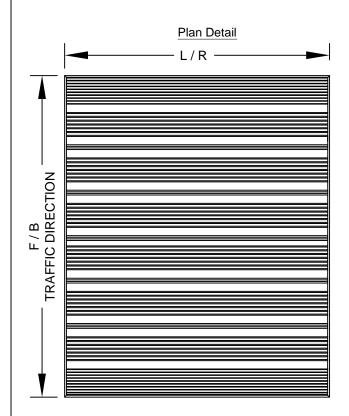


DETAIL NOTES:

- 1 Mat Wipers must run perpendicular to traffic direction.
- 2 Wipers are available in Black colour only.
- 3 Mat-Well frames available upon request.
- 4 Installation to be completed in accordance with manufacturer's specifications.
- 5 All Dimensions are considered true and reflect manufacturer's specifications.
- 6 Do not scale drawing.
- 7 Maximum single grid size not to exceed 16.4'(5000mm)left to right X 6.56'(2000mm) front to back.
- 8 Weight 25.24 lbs per Square Meter.
- 9 All surfaces in contact with masonry are to receive a coat of Zinc Chromate Premier.
- 10 Bigger grids be created on site by interconnecting small mats.
- 11 Please specify open / closed construction.

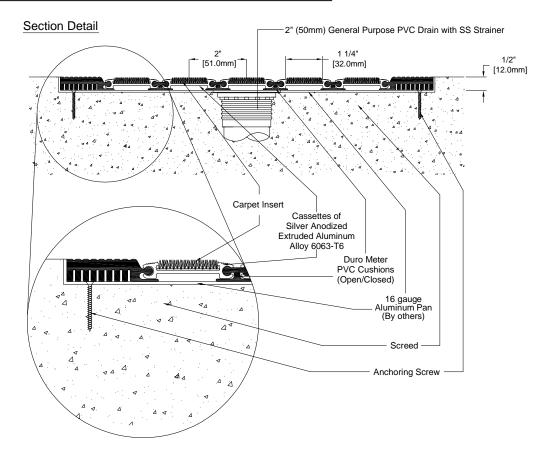
PROJECT:		DRAWN BY : SJ	© PROSPEC
CONSULTANT:	MATTING CODE :	CHECKED BY :	SPECIALTIES
INTERIOR DESIGN:	OFFER NO:	1 0011 - 1170	3601 HIGHWAY 7, SUITE 400 MARKHAM ON L3R 0M3, CANADA

LEVEL BASE FRAME WITH DRAIN AND PAN INSTALLATION



DETAIL NOTES:

- 1 Mat Wipers must run perpendicular to traffic direction.
- 2 Wipers are available in Black colour only.
- 3 Mat-Well frames available upon request.
- 4 Installation to be completed in accordance with manufacturer's specifications.
- 5 All Dimensions are considered true and reflect manufacturer's specifications.



- 6 Do not scale drawing.
- 7 Maximum single grid size not to exceed 16.4'(5000mm)left to right X 6.56'(2000mm) front to back.
- 8 Weight 25.24 lbs per Square Meter.
- 9 All surfaces in contact with masonry are to receive a coat of Zinc Chromate Premier.
- 10 Bigger grids be created on site by interconnecting small mats.
- 11 Please specify open / closed construction.

PROJECT:		DRAWN BY : SJ	© PROSPEC
CONSULTANT:	MATTING CODE :	CHECKED BY :	SPECIALTIES
INTERIOR DESIGN:	OFFER NO:	1 0011 - 1170	3601 HIGHWAY 7, SUITE 400 MARKHAM ON L3R 0M3, CANADA